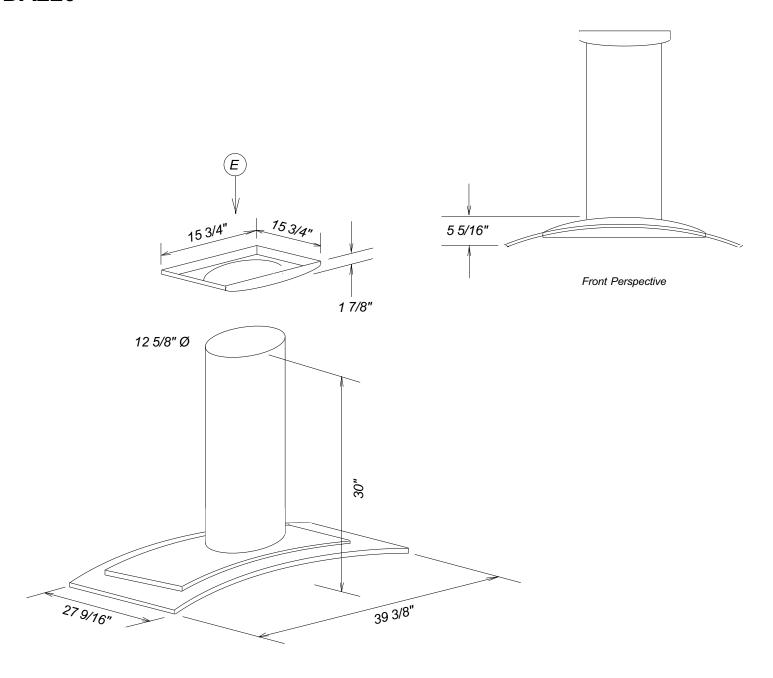
# Product Dimensions Decorator Island Hood DA220





#### **Location Codes**

E - 120 Volt - 15 Amp 3-wire power supply connects attop of chimney.

## Notes

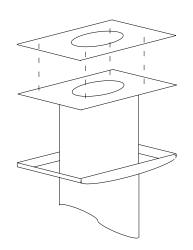
- All installations must be done in accordance with local codes.
- Mounting plate must be used.
- 6" duct connects to mounting plate at top of chimney.

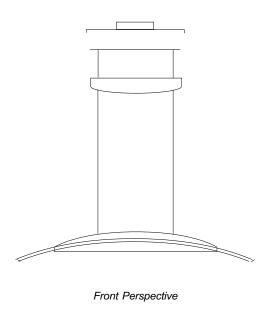
## Installation Dimensions Decorator Island Hood DA220

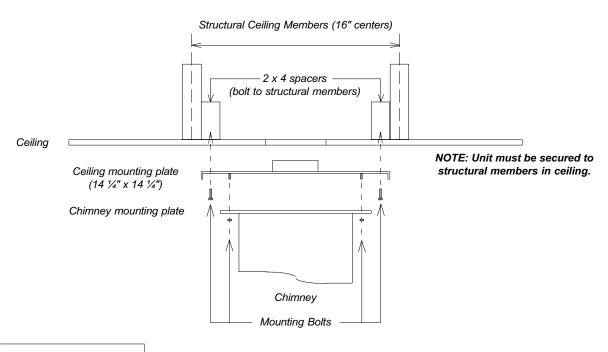


Ceiling mounting plate

Chimney mounting plate







### Notes

- Center unit over cooking surface
- Bolt spacers to structural members
- Attach ceiling mounting plate to spacers in ceiling using supplied mounting bolts
- External ducting connects to ceiling mounting plate
- Connect chimney mounting plate to ceiling mounting plate using supplied mounting bolts.